

# **OK COMPUTER**



# **OK COMPUTER**

#### **RADIOHEAD**

AIRBAG 3
PARANOID ANDROID 11
SUBTERRANEAN HOMESICK ALIEN 18
EXIT MUSIC (FOR A FILM) 25
LET DOWN 32
KARMA POLICE 37
FITTER HAPPIER 42
ELECTIONEERING 44
CLIMBING UP THE WALLS 50
NO SURPRISES 54
LUCKY 60
THE TOURIST 65

notation and tablature explained 74
indications sur la notation musicale et les tablatures 76
hinweise zu notation und tabulatur 78
spiegazione della notazione e dell'intavolatura 80



#### INTERNATIONAL MUSIC PUBLICATIONS LIMITED

ENGLAND: GRIFFIN HOUSE.
141 HAMMERSMITH ROAD, LONDON W6 8BS
GERMANY, MARSTALLSTR. 8. D-80539 MUNCHEN
DENMARK: DANNUSIK, VDBNMAGERSADE 7
DK 1120 HOGENHAVN



WARNER/CHAPPELL MUSIC

CANADA: 65 SCARSDALE ROAD, SUITE 101 DON MILLS, ONTARIO, MOB 2R2 SCANDINAVIA, P.O. BOX 533, VENDEVAGEN 85 B S-182 15, DANDERYD, SWEDEN

AUSTRALIA- PO, BOX 363 3 TALAWERA HOAD, NORTH RYDE N.S.W. 2113



Nurse CARISH S.p.A.

ITALY, NUOVA CARISCH SRL. VIA CAMPANIA 12 20098 SAN GIULIANO HILANESE. HILAND

FRANCE CARISCH MUSICOM 25 RUE D'HAUTEVILLE, 75000 PARIS

SPAIN, NUEVA CARISCH ESPAÑA MAGALLANES 25, 28015 MADRID WWW.carisch.com



WARNER BROS, PUBLICATIONS THE GLOBAL LEADER IN PRINT

USA: 15800 NW 48TH AVENUE MIAMI, FL 33014

O 1977 INTERNATIONAL MUSIC PUBLICATIONS LIMITED

All Rights Reserved

Any displaction, adeptation or arrangement of the compositions contained in this collection requires the written consent of the Publisher.

No part of this book may be photocopied or reproduced in any way without permission.

Unauthorized uses are an intringement of the U.S. Copyright Act are publishable by law.


Nusic Transcribed by Sames Music Engraving Ltd., East Sussex INZ7 010.


Printed by The Panda Group - Neverhill - Sulfalk CB9 8PR - UK - Binding by Haserhill Print Finishers.

Reproducing this music in any form is illegal and ferbidden by the Copyright, Designs and Patents Act 1988.




### **AIRBAG**

































#### **PARANOID ANDROID**









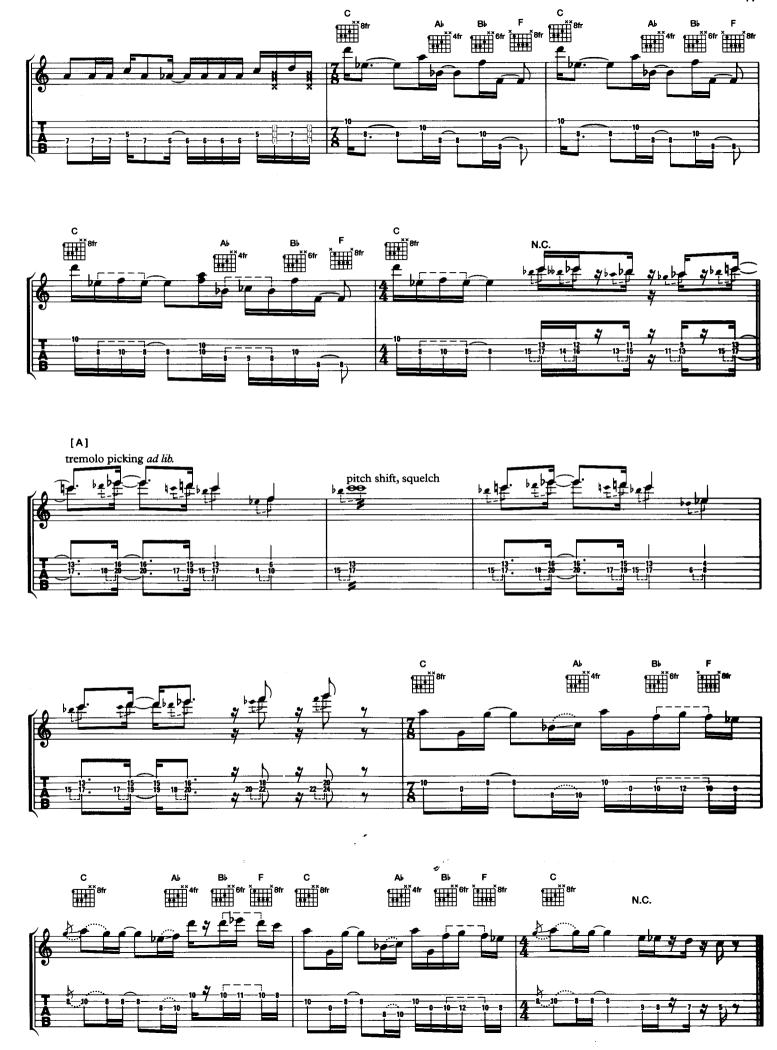
















## SUBTERRANEAN HOMESICK ALIEN

























# EXIT MUSIC (FOR A FILM)



















### **LET DOWN**
























## **KARMA POLICE**























# FITTER HAPPIER





## **ELECTIONEERING**



















## **CLIMBING UP THE WALLS**























## **NO SURPRISES**
































## **LUCKY**

Words and Music by Thomas Yorke, Jonathan Greenwood, Philip Selway Colin Greenwood and Edward O'Brien


























## THE TOURIST



































## Notation and Tablature Explained

Open C chord



Scale of E major



## **Bent Notes**

The note fretted is always shown first. Variations in pitch achieved by string bending are enclosed within this symbol [ - ]. If you aren't sure how far to bend the string, playing the notes indicated without bending gives a guide to the pitches to aim for. The following examples cover the most common string bending techniques:



#### Example 1

Play the D, bend up one tone (two half-steps) to E.



### Example 4

Pre-bend: fret the D, bend up one tone to E, then pick.



## Example 2

Play the D, bend up one tone to E then release bend to sound D. Only the first note is picked.



### Example 5

Play the A and D together, then bend the B-string up one tone to sound B.



## Example 3

Fast bend: Play the D, then bend up one tone to E as quickly as possible.



### Example 6

Play the D and F# together, then bend the G-string up one tone to E, and the B-string up a semitone to G.

Additional guitaristic techniques have been notated as follows:



## Tremolo Bar

Alter pitch using tremolo bar. Where possible, the pitch to aim for is shown.

- a) Play the G; use the bar to drop the pitch to E.
- **b)** Play the open G; use the bar to 'divebomb', i.e. drop the pitch as far as possible.



### Mutes

## a) Right hand mute

Mute strings by resting the right hand on the strings just above the bridge.

### b) Left hand mute

Damp the strings by releasing left hand pressure just after the notes sound.

## c) Unpitched mute

Damp the strings with the left hand to produce a percussive sound.



### Hammer on and Pull off

Play first note, sound next note by 'hammering on', the next by 'pulling off'. Only the first note is picked.



### Glissando

- a) Play first note, sound next note by sliding up string. Only the first note is picked.
- b) As above, but pick second note.



## Natural Harmonics

Touch the string over the fret marked, and pick to produce a bell-like tone. The small notes show the resultant pitch, where necessary.



## Slide Guitar

- a) Play using slide.
- b) Play without slide.



## **Artificial Harmonics**

Fret the lowest note, touch string over fret indicated by diamond notehead and pick. Small notes show the resultant pitch.



### Vibrato

Apply vibrato, by 'shaking' note or with tremolo bar. As vibrato is so much a matter of personal taste and technique, it is indicated only where essential.



### **Pinch Harmonics**

Fret the note as usual, but 'pinch' or 'squeeze' the string with the picking hand to produce a harmonic overtone. Small notes show the resultant pitch.



## Pick Scratch

Scrape the pick down the strings – this works best on the wound strings.



#### Microtones

A downwards arrow means the written pitch is lowered by less than a semitone; an upwards arrow raises the written pitch.

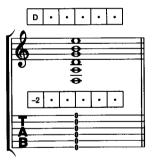


## Repeated Chords

To make rhythm guitar parts easier to read the tablature numbers may be omitted when a chord is repeated. The example shows a C major chord played naturally, r/h muted, l/h muted and as an unpitched mute respectively.



Non-standard tunings are shown as 'tuning boxes'. Each box represents one guitar string, the leftmost box corresponding to the lowest pitched string. The symbol '•' in a box means the pitch of the corresponding string is not altered. A note within a box means the string must be re-tuned as stated. For tablature readers, numbers appear in the boxes. The numbers represent the number of half-steps the string must be tuned up or down. The tablature relates to an instrument tuned as stated.



Tune the low E (6th) string down one tone (two half-steps) to D.

### **Chord naming**

The following chord naming convention has been used:




Where there is no appropriate chord box, for example when the music consists of a repeated figure (or riff) the tonal base is indicated in parenthesis: [C]





## **RADIOHEAD: OK COMPUTER**

AIRBAG PARANOID ANDROID SUBTERRANEAN HOMESICK ALIEN EXIT MUSIC (FOR A FILM) LET DOWN KARMA POLICE 7 fitter happier ELECTIONEERING CLIMBING UP THE WALLS NO SURPRISES LUCKY THE TOURIST 1=2 we hope that you choke



WARNER/CHAPPELL MUSIC LTD.



Flea

S21.95 in USA Order Ref: 5587A

Published by



